

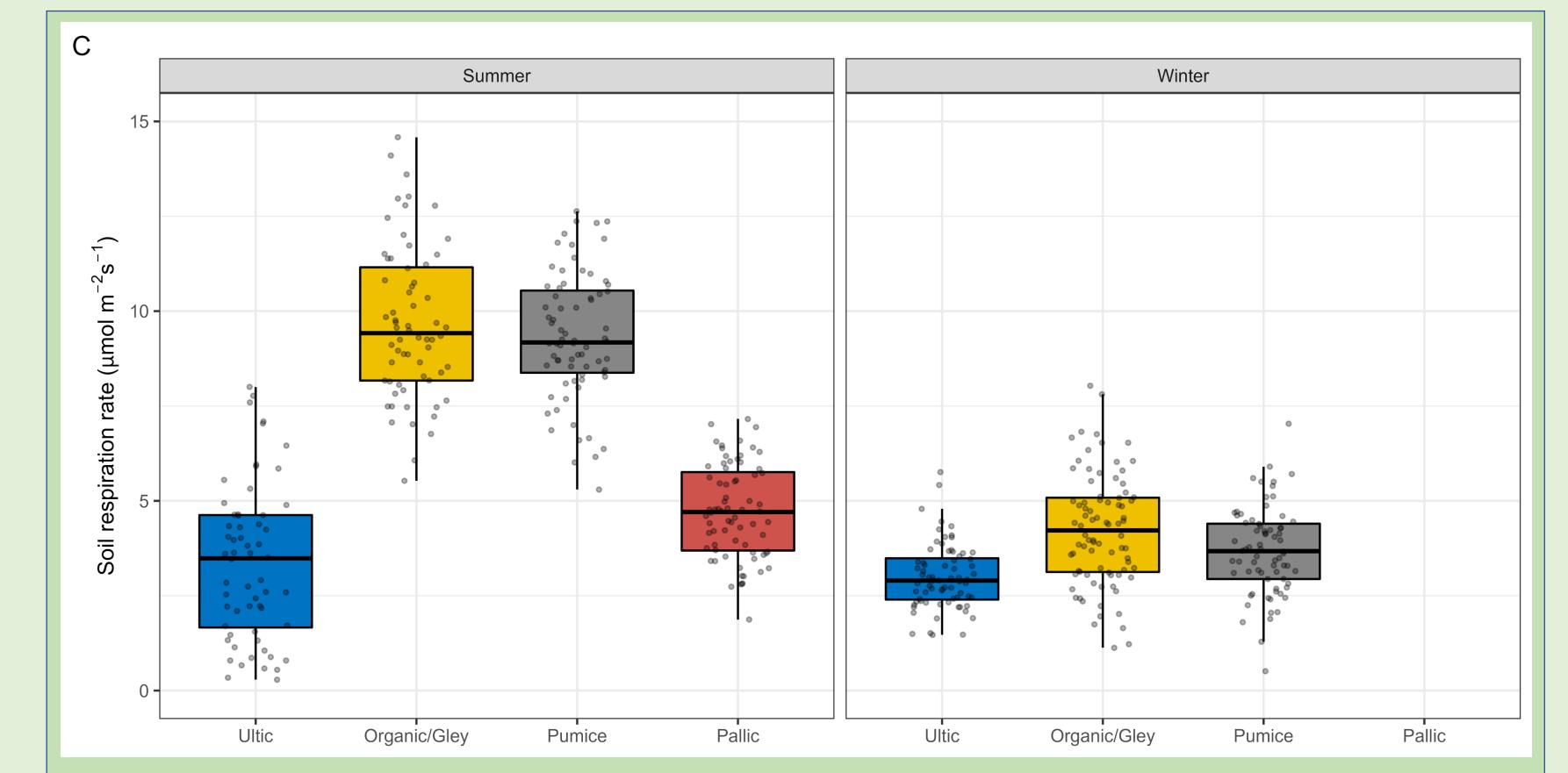
Soil CO₂ emission doubles depending on soil type in New Zealand dairy grassland

^a Yulin Liu, ^{a,b} Jingjing Zhang, ^c Martin K.-F. Bader, ^a Sebastian Leuzinger

^a School of Science, Auckland University of Technology, Auckland 1010, New Zealand,
^b Plant & Food Research, Auckland 1025, New Zealand,
^c Department of Forestry and Wood Technology, Linnaeus University, P G Vejdes väg, 35195 Växjö, Sweden

Background

- Soil respiration (R_s), the CO₂ flux from soil to atmosphere, is the secondlargest carbon flux between the land and the atmosphere (1,2).
- The high grassland coverage and CO_2 emission rates can contribute greatly to the atmospheric CO_2 pool in New Zealand.

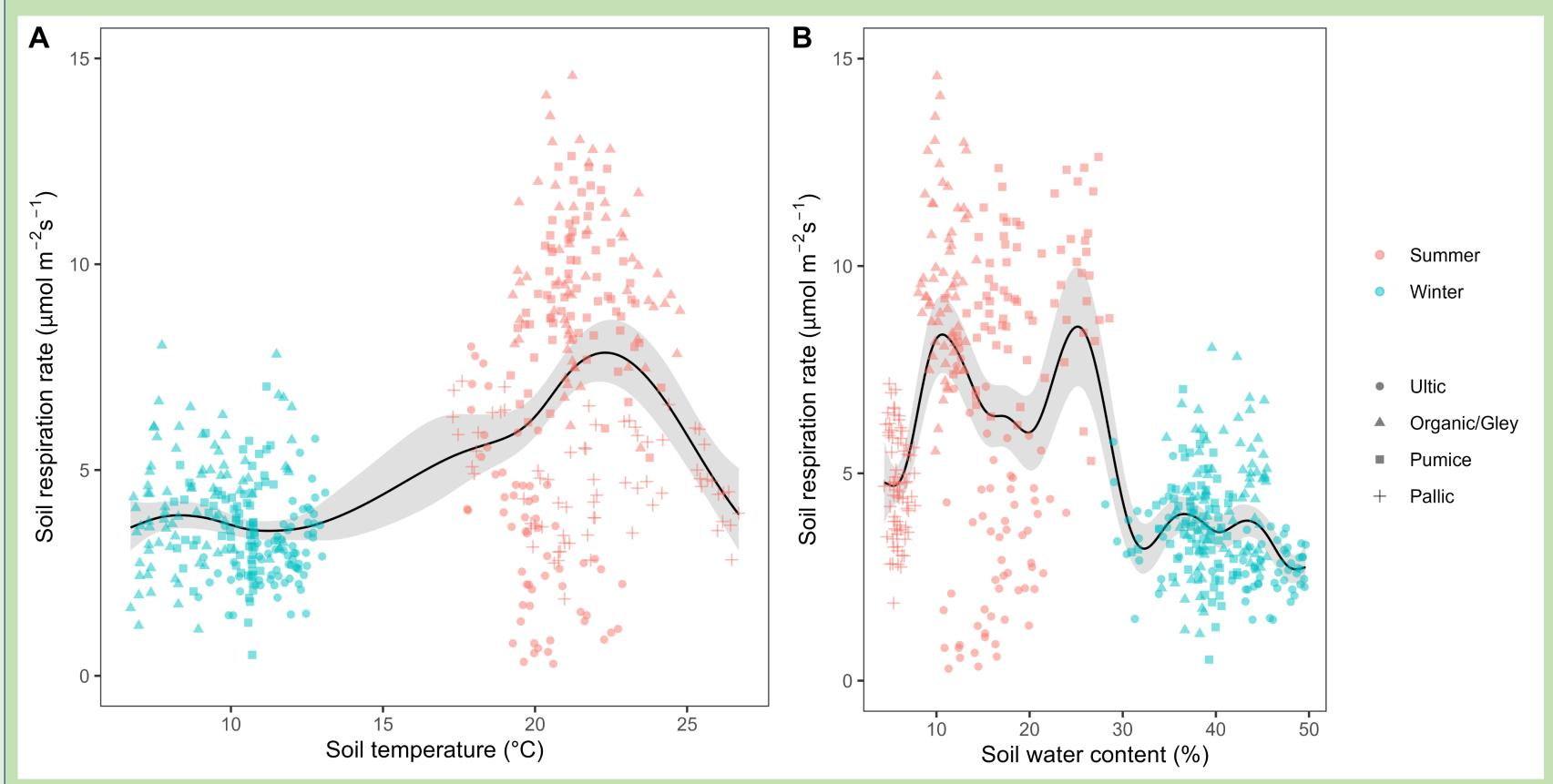


• It is important to investigate the relationships between R_s and its driving factors and quantify the impact of environmental factors on seasonality of R_s .

Methods

- This study is conducted at four dairy grassland across New Zealand with distinct soil types of Ultic (U), Organic/Gley (OG), Pumice (Pu) and Pallic (Pa) individually.
- Soil respiration rates are measured using the closed static chamber method (3) along with other variables (e.g., soil temperature and moisture)
- Generalised Additive Model (GAM) was used to model R_s using a range of predictors to allow smoothing of the continuous variables.

Figure 4: Soil respiration rates categorised by soil types in summer (left) and winter (right)






Figure 1: Map of study sites

Locations of the

study sites

Results

- Soil respiration in New Zealand dairy grassland was higher than that of global temperate grasslands.
- Soil temperature (T_s) and soil water content (SWC) influence R_s (Fig. 5).
- Seasons and soil types differentiate the magnitude and trend of this influence (Fig. 3, 4, 6).

Figure 5: Soil respiration's relationships with soil temperature (A) and soil water content (B)

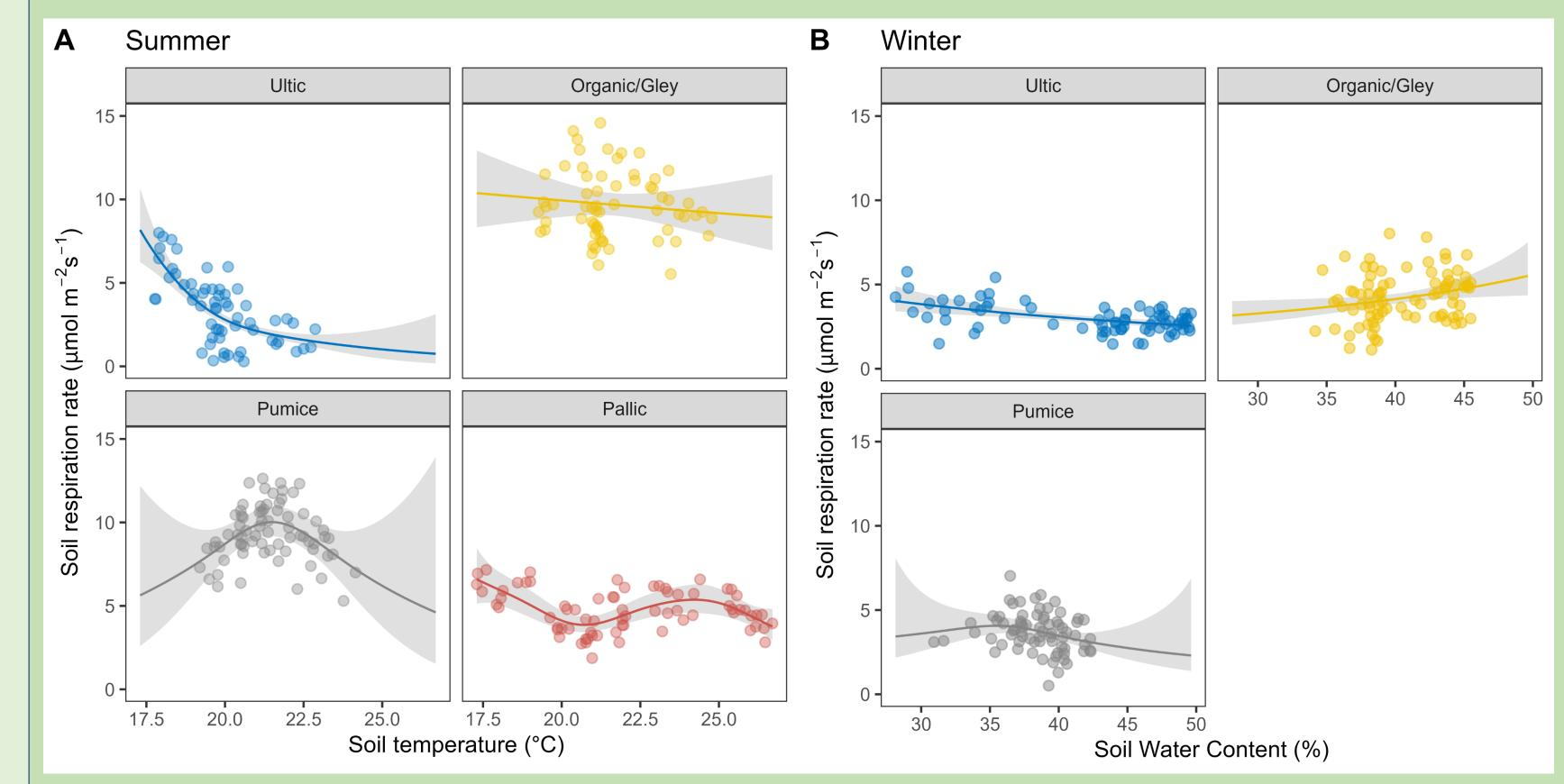


Figure 6: Different model-based trends of soil respiration among sites in both seasons.



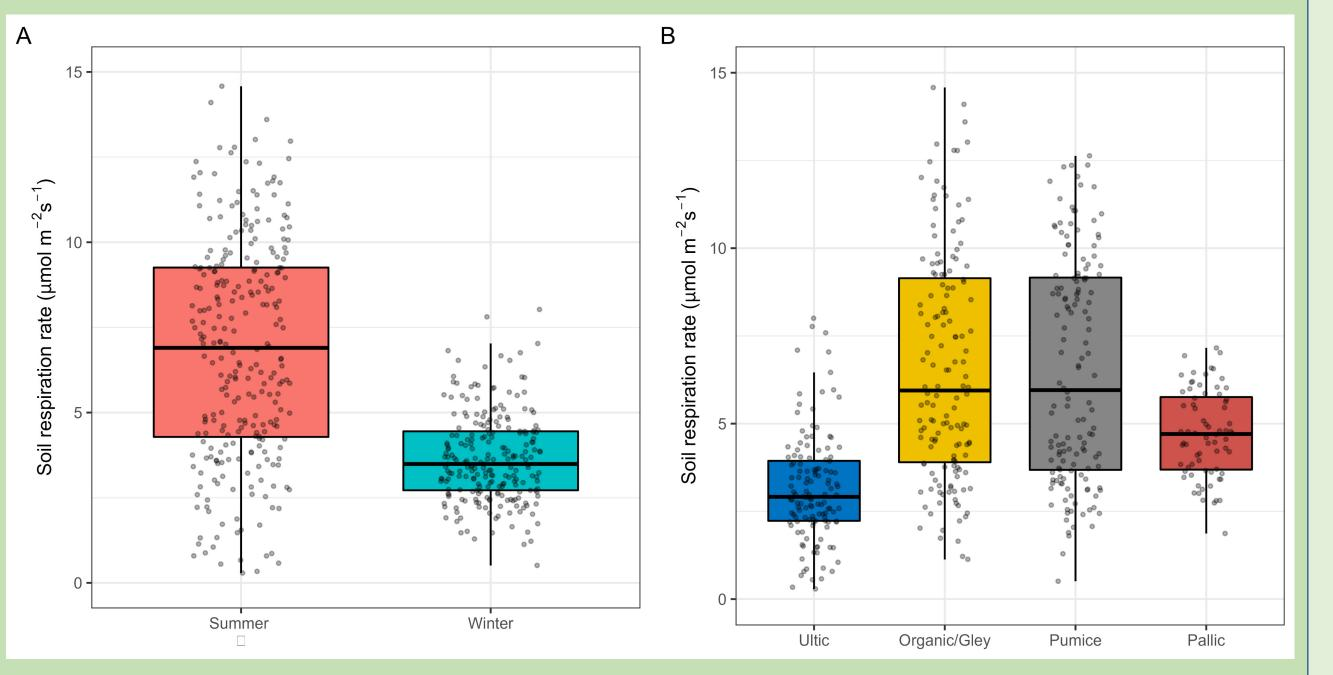


Figure 3: Soil respiration rates categorised by seasons (A), sites/soil types (B)

Conclusion

• Both autotrophic respiration and heterotrophic respiration are stimulated with temperature

increase when soil moisture is not a limiting factor.

• Soil types determine the soil organic content, water holding capacity and soil gas

diffusion, thus affecting the soil respiration.

References

- 1. Bond-Lamberty, B., & Thomson, A. (2010). A global database of soil respiration data. *Biogeosciences*, 7(6), 1915–1926. <u>https://doi.org/10.5194/BG-7-1915-2010</u>
- 2. Xu, M., & Shang, H. (2016). Contribution of soil respiration to the global carbon equation. Journal of Plant Physiology, 203, 16–28. https://doi.org/10.1016/j.jplph.2016.08.007
- 3. Pumpanen, J., Kolari, P., Ilvesniemi, H., Minkkinen, K., Vesala, T., Niinistö, S., Lohila, A., Larmola, T., Morero, M., Pihlatie, M., Janssens, I., Yuste, J.
 - C., Grünzweig, J. M., Reth, S., Subke, J. A., Savage, K., Kutsch, W., Østreng, G., Ziegler, W., ... Hari, P. (2004). Comparison of different chamber techniques for measuring soil CO2 efflux. Agricultural and Forest Meteorology, 123(3–4), 159–176.

https://doi.org/10.1016/J.AGRFORMET.2003.12.001